

A Regional Planning Report to Assess a Joint Sussex County/City of Rehoboth Land Application Project

August 18, 2009





Design Criteria



<u>Planning Period: Year 2009 →2030</u> West Rehoboth Expansion Flows: 4.4 million gallons per day (mgd) (1.) Inland Bays Service Area Flows: 2.9 mgd Rehoboth Beach Flows: 2.5 mgd (2.)

Total Treatment and Disposal Capacity Required: 9.8 mgd

Note:

- (1.) All flows are maximum month average daily flows.
- (2.) Rehoboth Beach Flows include Dewey Beach, Henlopen Acres & North Shores.





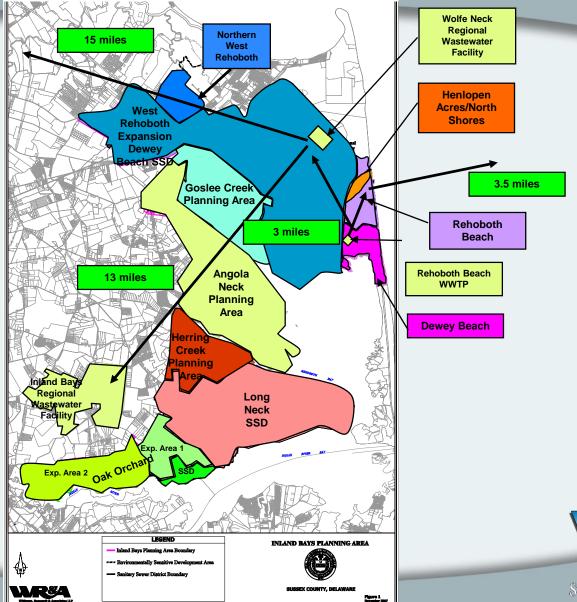
North Coastal Planning Area Treatment and Disposal Alternatives



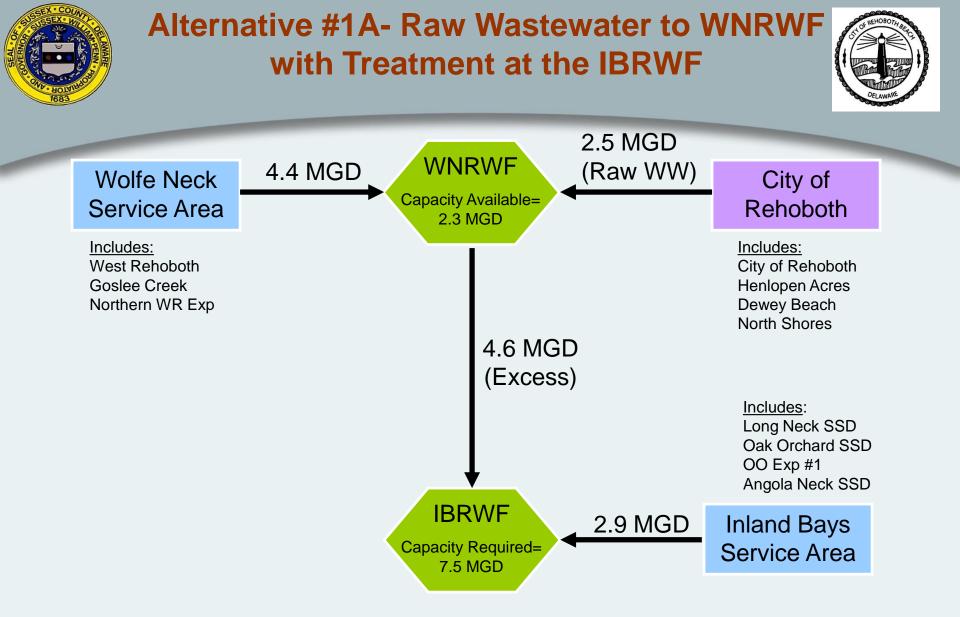
• Wolfe Neck Regional Wastewater Treatment Facility (WNRWF)

• Inland Bays Regional Wastewater Treatment Facility (IBRWF)

• City of Rehoboth Beach Wastewater Treatment Plant (RBWWTP)







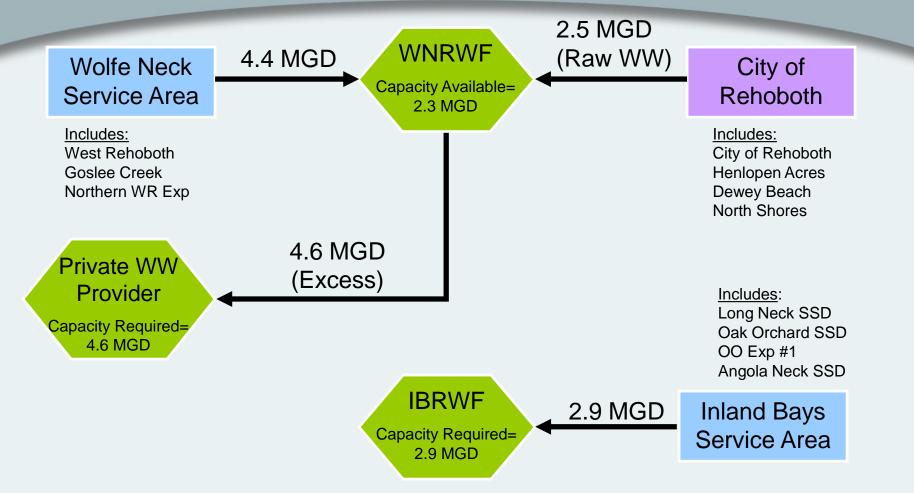
Note: All flow rates refer to year 2030 Max Month treatment and disposal requirements.





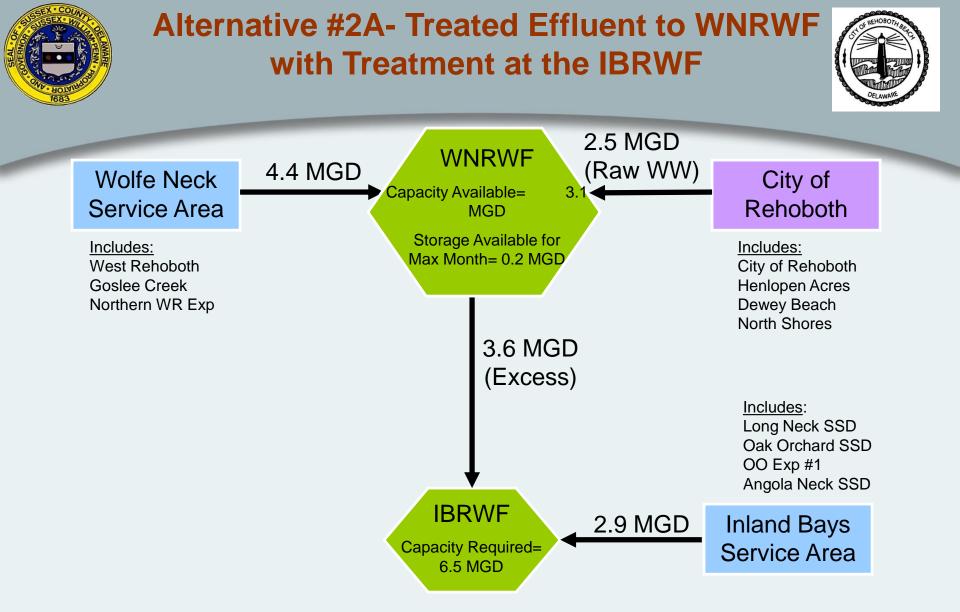
Alternative #1B- Raw Wastewater to WNRWF with Treatment at a Private Provider





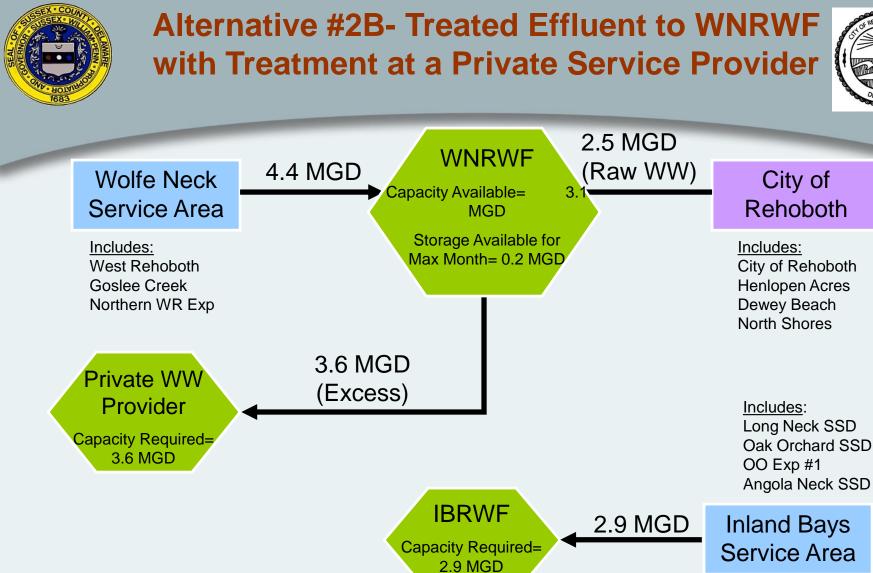
Note: All flow rates refer to year 2030 Max Month treatment and disposal requirements.

Stearns & Wheler, ILC



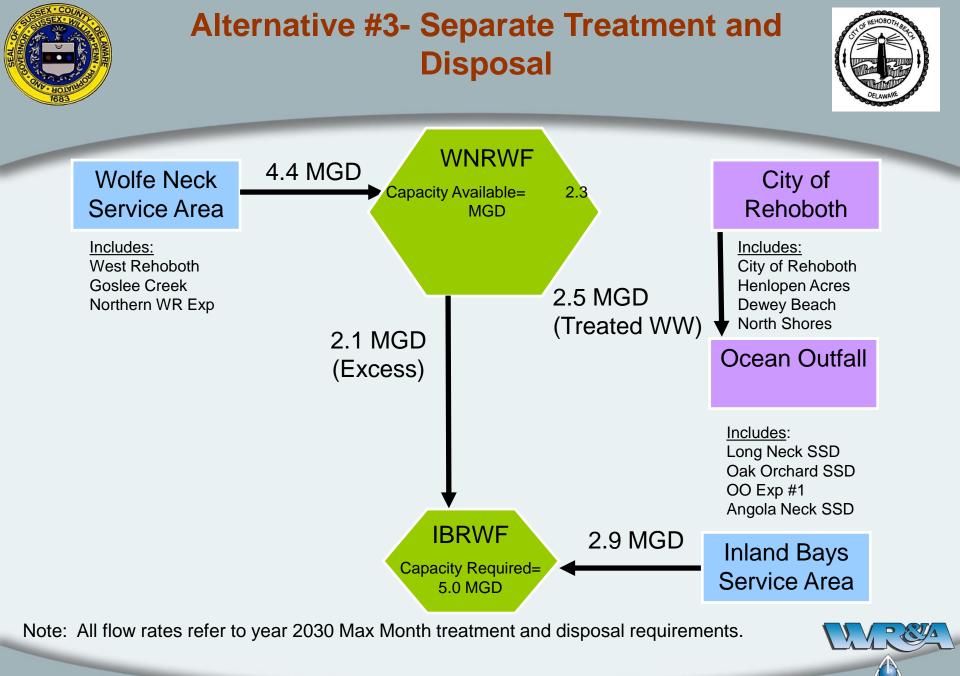
Note: All flow rates refer to year 2030 Max Month treatment and disposal requirements.





Note: All flow rates refer to year 2030 Max Month treatment and disposal requirements.





Steams & Wheler, LLC



Summary of Costs



				City of	City of	City of
			Sussex	Rehoboth	Rehoboth	Rehoboth
			County	Beach	Beach	Beach
		Total Capital	Capital	Capital	Annual	Annual
Alternative	Description	Cost	Cost	Cost	Capital Costs	O&M Costs
	Raw Wastewater Pumped to WNRWF with					
#1A	Disposal at IBRWF	\$112 M	\$44 M	\$68 M	\$2.9 M	\$1.5 M
	Raw Wastewater Pumped to WNRWF with					
#1B	Disposal at Private Service Provider	\$99 M	\$50 M	\$49 M	\$2.1 M	\$3.3 M
	Treated Effluent Pumped to WNRWF with					
#2A	Disposal at IBRWF	\$99 M	\$49 M	\$50 M	\$2.2 M	\$1.5 M
	Treated Effluent Pumped to WNRWF with					
#2B	Disposal at Private Service Provider	\$99 M	\$67 M	\$32 M	\$1.4 M	\$3.8 M
	Rehoboth Pumps to Ocean Outfall					
#3	Alternative with County Pumping to IBRWF	\$99 M	\$64 M	\$35 M	\$1.5 M	\$1.1 m





Preliminary User Rates



		Dewey Estimate	Beach d Rates	Henlopen Acres			
Alternative	Description	Existing Rate	New Rate	Existing Rate	New Rate	Existing Rate	New Rate
#2A	Treated Effluent Pumped to WNRWF with Disposal at IBRWF	\$350	\$745	\$588	\$1,398	\$325	\$968
#2B	Treated Effluent Pumped to WNRWF with Disposal at Private Service Provider	\$350	\$1,182	\$588	\$1,691	\$325	\$1,374
#3	Rehoboth Pumps to Ocean Outfall Alternative with County Pumping to IBRWF	\$350	\$565	\$588	\$1,096	\$325	\$680





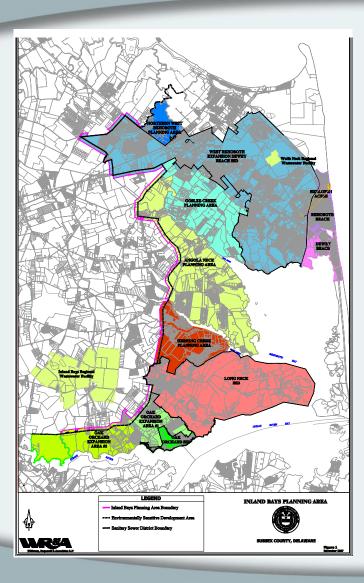


City of Rehoboth Beach Comments









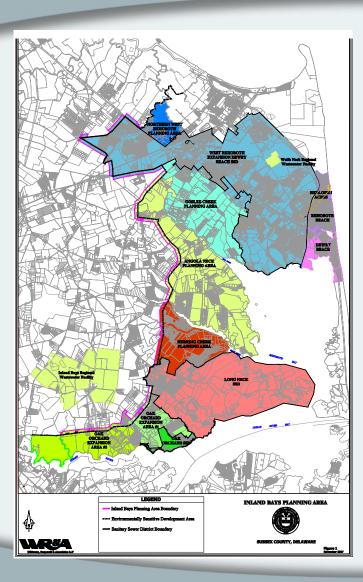
Questions?

August 18, 2009









Where do we go from here?

August 18, 2009

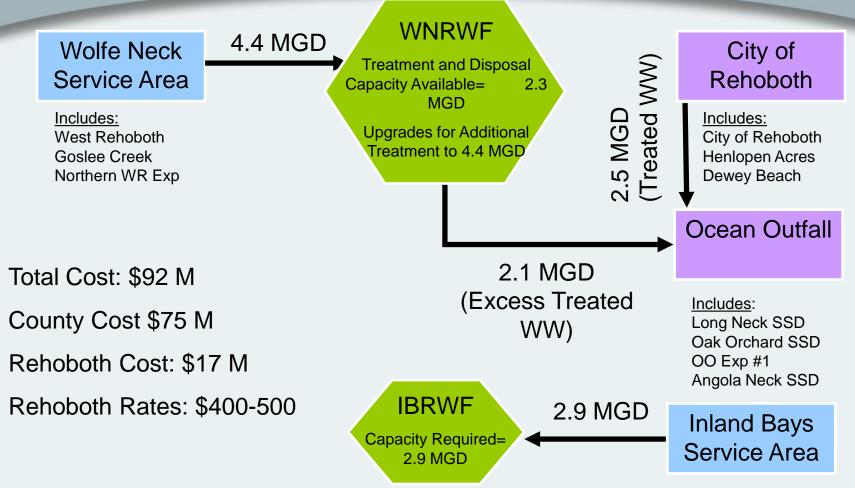




Alternative #4- Combined Ocean Outfall

(Not part of August 2009 County/Rehoboth Study. Slide inserted for informational purposes for August 18, 2009 presentation to Sussex County Council. Slide was part of presentation to Sussex County Council in June 2008)





Note: All flow rates refer to year 2030 Max Month treatment and disposal requirements.

Stearns & Wheler, LLC

Previous County Council Motions

(Not part of August 2009 County/Rehoboth Study. Slide inserted for informational purposes for August 18, 2009 presentation to Sussex County Council. Alternative #3 of June 3, 2008 does not refer to Alternative #3 of August 2009 Joint Study.

Italics emphasis added.)



County Council Motion, June 3, 2008

A Motion was made by Mr. Dukes, seconded by Mr. Phillips, to support spray irrigation (Alternative No. 3 – Joint Sussex County/Rehoboth Spray Irrigation). Motion Adopted: 4 Yeas, 1 Nay.

County Council Motion, December 16, 2008

A Motion was made by Mr. Dukes, seconded by Mr. Phillips, to authorize County staff to issue an RFP (for cost alternatives for wastewater treatment and disposal services for the Wolfe Neck Treatment Facility and City of Rehoboth). Motion Adopted: 4 Yeas, 1 Nay.

